



Lenovo ThinkSystem DE6400F and DE6400H Storage Arrays Product Guide

Lenovo ThinkSystem DE6400F and DE6400H are industry-leading end to end NVMe Storage solutions designed to provide high performance, simplicity, capacity, security, and high availability for midrange to highend block NVMe large segment.

The DE6400F and DE6400H deliver enterprise-class storage management capabilities in performanceoptimized systems with a wide choice of host connectivity options, flexible drive configurations, and enhanced data management features. The DE6400F and DE6400H are a perfect fit for a wide range of enterprise workloads, including big data and analytics, video surveillance, technical computing, backup and recovery, and other storage I/O-intensive applications.

DE6400F and DE6400H models are available in a 2U rack form-factor with 24 small form-factor (2.5-inch SFF) NVMe drives and include two controllers, each with 16 GB system memory for a system total of 32 GB. Host interface cards provide 10/25Gb iSCSI, 16/32Gb FC/NVMe-FC, 100Gb IB/NVMe-RoCE host connections and 12Gb SAS expansions.

The Lenovo DE6400F 2U24 SFF enclosure is shown in the following figure. DE6400H looks just like it.




Figure 1. Lenovo DE6400F enclosure controller

Did you know?

The DE6400F and DE6400H are the new NVMe offerings under the Lenovo enterprise flash storage systems.

A single DE6400F or DE6400H scales up to 367TB (NVMe) of raw storage capacity, expandable to 1.798 PiB all-SSD for an all-flash system and expandable to 4.577 PiB for a hybrid system.

The DE6400F and DE6400H are entry all-flash and hybrid systems ideal for midsized businesses and remote offices that stream media and run-data analytics.

The DE6400F and DE6400H support multiple storage connectivity protocols with a choice of iSCSI, Fibre Channel, NVMe over Fibre Channel, or NVMe over RoCE.

Key features

The ThinkSystem DE6400F and DE6400H offer the following key features and benefits:

- Scalable, high performance mid-range all-flash and hybrid storage with dual active/active controller configurations with 16 GB system memory per controller for high availability and performance.
- Faster application response times with support for NVMe over Fabrics.
- Improved performance and data protection with Dynamic Disk Pools (DDP) technology, as well as support for traditional RAID 0, 1, 3, 5, 6, and 10.
- Flexible storage protocols to match diverse client needs with support for 10/25Gb iSCSI, 16/32Gb FC/NVMe-FC, 100Gb IB/NVMe-RoCE host connectivity.
- The dual controller enclosure scales up to 368TB (NVMe).
- SAS expansion connectivity to expand scalability and capacity.
- 12 Gb SAS drive-side connectivity with support for up to 24x 2.5-inch small form factor (SFF) drives in the 2U24 SFF expansion enclosure, up to 12x 3.5-inch large form factor (LFF) drives in the 2U12 LFF expansion enclosure, or up to 60x 3.5-inch LFF drives in the 4U60 LFF expansion enclosure.
- For "All-Flash" a maximum scalability to up 120 SFF drives by attaching up to four ThinkSystem DE240S 2U24 SFF expansion enclosures.
- For "Hybrid" a maximum scalability to up 264 drives by attaching up to four ThinkSystem DE600S 4U60 LFF expansion enclosures to satisfy growing needs.
- Rich set of standard storage management functions available at no extra cost, including Dynamic Disk Pools, snapshots, volume copy and encryption.
- Optional licensed functions, including higher number of drives and snapshots for greater scalability for continuous data availability.
- Intuitive, web-based GUI for easy system setup and management.
- Designed for 99.9999% availability with redundant hot-swap components, including controllers and I/O
 modules, power supplies, cooling modules (4U60 LFF enclosures only), proactive maintenance, and
 non-disruptive firmware upgrades.

The ThinkSystem DE6400F and DE6400H support the complete range of data storage requirements, from highly used applications to high-capacity, low usage applications.

The DE6400F and DE6400H 2U24 SFF expansion enclosure and expansion enclosures offer a variety of drives. Refer to the drives section for a list of supported drives. All drives are dual-port and hot-swappable. For the DE6400F system HDD Intermix (within enclosure) is not supported. For the DE6400H system HDD Intermix (within enclosure) is supported which provides the flexibility to address performance and capacity needs within a single enclosure.

Customers can intermix 2U24 SFF, 2U12 LFF, and 4U60 LFF expansion enclosures behind a 2U24 SFF controller enclosure. This configuration delivers the added flexibility to mix 3.5-inch and 2.5-inch drives within a single system.

More drives and expansion enclosures are designed to be dynamically added with virtually no downtime, which helps to quickly and seamlessly respond to ever-growing capacity demands.

The ThinkSystem DE6400F and DE6400H offer high levels of system and data availability with the following technologies:

- Dual-active controller modules with automatic load balancing and failover
- Mirrored data cache with flash backup (battery-backed destaging to flash)
- Dual-port SAS HDDs and SSDs with automatic drive failure detection and rebuild with global hot spares
- Redundant, hot-swappable and customer replaceable hardware components, including SFP/SFP+ transceivers, controller and I/O modules, power supplies, cooling modules (4U60 LFF only), and drives
- Automated path failover support for the data path between the host and the drives with multipathing software
- Non-disruptive controller and drive firmware upgrades

Note: HDD SAS 10k rpm are not supported for the ThinkSystem DE6400F and DE6400H.

Comparing the DE6400F and DE6400H to the previous generation

This section compares the Lenovo ThinkSystem DE6400F and DE6400H to the DE6600, as well as the previous generation DE6000.

Feature	DE6000F	DE6400F	DE6600F	Benefits
Segment	Entry midrange AFA	Midrange NVMe	High-end NVMe	The new DE All-Flash solutions are Lenovo's first NVMe offering for the DE Series. They provide faster connection, throughput, and extreme performance for business-critical and high-performance workloads like database, analytics, and technical computing.
Controller	SAS base	NVMe base	NVMe base	Seamless transition to next generation NVMe.
Expansions	DE240S SAS	DE240S SAS	DE240S SAS	Mid-range NVMe All Flash Array.
IOPS	Up to 1M IOPS	Up to 670K IOPS	Up to 2M IOPS	 To support business- critical workloads and applications such as Database and Analytics Extreme Performance with affordable pricing. 2X better Performance &
				Latency.

Table 1. Comparing the DE6400F to the DE6600F	and the previous generation DE6000F
---	-------------------------------------

Feature	DE6000F	DE6400F	DE6600F	Benefits
Networking	Flexible IO (100 Gb NVMe/IB)	Flexible IO (100 Gb NVMe/IB)	Flexible IO (100 Gb NVMe/IB)	 Investment protection (NVMe/IB,NVMe/RoCE, and NVMe/FC) to meet future demands without forklift upgrades.
				 iSCSI options for compatibility with existing SAN infrastructure.
Scale up	Up to 120 drives (4xDE240S SAS SSD+ 1 enclosure controller SAS SSD)	Up to 120 drives (4xDE240S SAS SSD+ 1 enclosure controller SAS SSD)	Up to 120 drives (4xDE240S SAS SSD+ 1 enclosure controller SAS SSD)	 Entry and Mid range SAN Block All Flash storage portfolio.


Table 2. Comparing the DE6400H to the DI	E6600H and the previous generation DE6000H
	Ecocorrana and providuo generation Decocorr

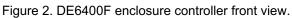
Feature	DE6000H	DE6400H	DE6600H	Benefits
Segment	Entry midrange AFA	Midrange NVMe	High-end NVMe	The new Lenovo's first NVMe offering for the DE Series. They provide faster connection, throughput, and extreme performance for business-critical and high-performance workloads like database, analytics, and technical computing.
Controller	SAS base	NVMe base	NVMe base	Seamless transition to next generation NVMe.
Expansions	DE240S SAS DE120S SAS DE600S SAS	DE240S SAS DE120S SAS DE600S SAS	DE240S SAS DE120S SAS DE600S SAS	 Mid-range NVMe hybrid Array. Increase density.
IOPS	Up to 1M IOPS	Up to 670K IOPS	Up to 2M IOPS	To support business- critical workloads and applications such as Database and Analytics
				• Extreme Performance with affordable pricing.
				• 2X better Performance & Latency.

Feature	DE6000H	DE6400H	DE6600H	Benefits
Networking	Flexible IO (100 Gb NVMe/IB)	Flexible IO (100 Gb NVMe/IB)	Flexible IO (100 Gb NVMe/IB)	 Investment protection (NVMe/IB,NVMe/RoCE, and NVMe/FC) to meet future demands without forklift upgrades.
				 iSCSI options for compatibility with existing SAN infrastructure.
Scale up	Up to 480 drives (3xDE240S SAS SSD+ 1 enclosure controller SAS 4U60)	Up to 264 drives (4xDE600S SAS + 1 enclosure controller NVMe)	Up to 444 drives (7xDE600S SAS + 1 enclosure controller NVMe)	Entry and Mid range SAN Block hybrid storage portfolio.

Components and connectors

The following figure shows the front of the DE6400F enclosure controller and DE6400H looks just like it with DE6400H label.





The following figure shows the rear of the ThinkSystem DE6400F and DE6400H 2U SFF controller enclosure.

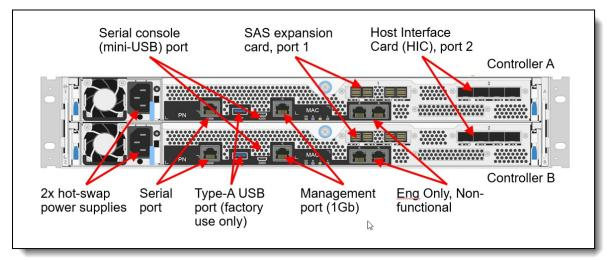



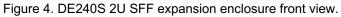
Figure 3. ThinkSystem DE6400F and DE6400H 2U SFF controller enclosure rear view

The rear of the ThinkSystem DE6400F and DE6400H 2U SFF controller enclosure includes the following components:

- Two controllers. Each controller with the following ports:
 - One Serial (RS-232) port.
 Note: The DE6400F and DE6400H controllers no longer offers base ports
 - One service (USB) (Not functional) port.
 - One serial console (mini-USB) port.
 - One management (1GbE) port.
 - Eng only (Not functional) ports.
 - Bay 1/port 1 reserved for SAS expansion card only (optional)
 - Bay 2/port 2 will always have HIC in it (for host connections (FC, iSCSI, IB))
- Two redundant hot-swap 1181W AC (220V) power supplies (IEC 320-C14 power connector).
- PSU and system fans are installed in the controller enclosure (not chassis).

The following figure shows the front of the DE240S 2U SFF expansion enclosure.





The front of the DE240S 2U SFF expansion enclosure includes the following components:

- 24 SFF hot-swap drive bays
- Enclosure status LEDs
- Enclosure ID LED

The following figure shows the front of the ThinkSystem DE120S 2U LFF expansion enclosure.




Figure 5. ThinkSystem DE120S 2U LFF expansion enclosure front view.

The front of the ThinkSystem DE120S 2U LFF expansion enclosure includes the following components:

- 12 LFF hot-swap drive bays
- Enclosure status LEDs
- Enclosure ID LED

The following figure shows the rear of the ThinkSystem DE240S and DE120S 2U expansion enclosures.

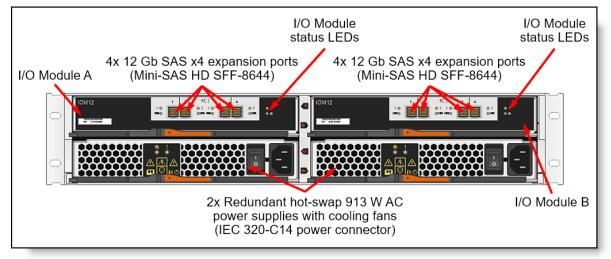


Figure 6. ThinkSystem DE240S and DE120S 2U expansion enclosures rear view

The rear of the ThinkSystem DE240S and DE120S 2U expansion enclosures includes the following components:

- Two redundant hot-swap I/O Modules; each I/O Module provides four 12 Gb SAS x4 expansion ports (Mini-SAS HD SFF-8644) for connections to the controller enclosures and for connecting the expansion enclosures between each other.
- Two redundant hot-swap 913 W AC (100 240 V) power supplies (IEC 320-C14 power connector) with integrated cooling fans.

The following figure shows the rear of the ThinkSystem DE600S 4U LFF expansion enclosure.

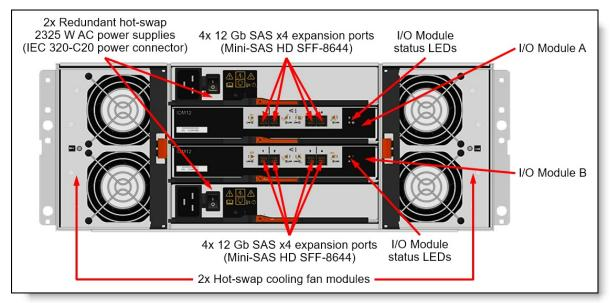


Figure 7. ThinkSystem DE600S 4U LFF expansion enclosure rear view

The rear of the ThinkSystem DE600S 4U LFF expansion enclosure includes the following components:

- Two redundant hot-swap I/O Modules; each I/O Module provides four 12 Gb SAS x4 expansion ports (Mini-SAS HD SFF-8644) for connections to the controller enclosures and for connecting the expansion enclosures between each other.
- Two redundant hot-swap 2325 W AC (200 240 V) power supplies (IEC 320-C20 power connector)
- Two hot-swap cooling fan modules; each module has two fans. **Note:** The failed cooling module should be replaced as soon as possible.

System specifications

The following table lists the ThinkSystem DE6400F and DE6400H storage system specifications.

Note: The supported hardware options, software features, and interoperability listed in this product guide are based on the Lenovo SAN OS 11.80. For details about specific software releases that introduced support for certain hardware options and software features, refer to the Release notes of the particular software release for the ThinkSystem DE6400F and DE6400H that can be found at: http://datacentersupport.lenovo.com

Attribute	DE6400F (All-flash)	DE6400H (Hybrid)	
Machine type	Controller enclosure: 7DB6	Controller enclosure: 7DB6	
	Expansion enclosures:	Expansion enclosures:	
	• DE240S: 7Y68	 DE240S: 7Y68 DE120S: 7Y63 DE600S: 7Y69 	
Form factor	Controller enclosure: 2U rack mount	Controller enclosure: 2U rack mount	
	Expansion enclosure:	Expansion enclosure:	
	DE240S: 2U rack mount	 DE240S: 2U rack mount DE120S: 2U rack mount DE600S: 4U rack mount 	
Controller configuration	Dual active-active controller configuration with automatic load balancing.		
RAID levels	RAID 0, 1, 3, 5, 6, and 10; Dynamic Disk Pools. Note: RAID 3 can be configured only through the Storage Manager Command Line (SMcli).		
Controller system memory	32 GB per system (16 GB per controller). Cache n cache protection (includes battery for destaging to		
Expansion enclosure support	4x DE240S (SAS SSD only)	 4x DE120S 4x DE240S 4x DE600S Expansion enclosures intermix up to a maximum of 4 expansion enclosures 	
Drive bays	 Up to 120 drives (24x NVMe drives in DE6400F controller enclosure + 96 SFF SSD hot-swap drive bays (4x DE240S SFF expansion enclosures). DE240S SAS SSD only supported. 	 Up to 264 drives (24 x NVMe drives in DE6400H controller enclosure + 240 LFF hot-swap drive bays (4x 4U60 LFF expansion enclosures). 	

Table 3. System specifications

Attribute	DE6400F (All-flash)	DE6400H (Hybrid)		
Drive technology	Controller enclosure			
	NVMe only			
	Expansion enclosures:			
	 A maximum of 120 SAS SSDs is supported Intermix of drives is supported within a sys Intermix of FIPS drives and non-FIPS drives 	tem. es is supported within a system. es is <i>not</i> supported within a volume group or disk plume group or disk pool.		
Drive expansion connectivity	 8x 12 Gb SAS host ports (Mini-SAS HD, S scale-up, daisy chaining of the expansion e 	FF-8644) (4 ports per controller) for expansion enclosures.		
	 2 x SAS expansion cards are required and enclosure controller. One in controller A, or 	must be installed in port1 only of the DE6400 ne in controller B.		
Drives	Controller enclosure: 2U24 SFF drives: • NVMe DE240S Expansion enclosure: 2U24 SFF	Controller enclosure: 2U24 SFF drives: • NVMe DE240S Expansion enclosure: 2U24 SFF		
	drives*: • SAS SSDs (1 DWD) • SAS SSDs (3 DWD) • SAS FIPS SSDs (3 DWD)	drives*: SAS SSDs (1 DWD) SAS SSDs (3 DWD) SAS FIPS SSDs (3 DWD) DE120S Expansion enclosure: 2U12 LFF drives: 7.2K rpm NL SAS HDDs SAS SSDs (3 DWD) SAS FIPS SSDs (3 DWD) DE600S Expansion enclosure: 4U60 LFF drives: 7.2K rpm NL SAS HDDs 7.2K rpm NL SAS FIPS HDDs SAS SSDs (3 DWD) SAS FIPS SSDs (3 DWD) SAS FIPS SSDs (3 DWD)		
Storage capacity	 Controller enclosure (367.2TB) + 4 x DE240S (1474.5TB) = 1841.5 TB Scale up requires installation of a SAS expander card into slot 1 only 	 Controller enclosure (367.2TB) + 4 x DE600S (4320TB) = 4687 TB Scale up requires installation of a SAS expander card into slot 1 only 		
Storage protocols	SAN (Block access): FC, iSCSI, iSER/IB, NVMe/F	C, NVMe/IB, NVMe/RoCE, and SRP/IB.		
Host connectivity	 Host connectivity ports provided using host interfa controllers. Supported HICs are: 8x 10/25 Gb iSCSI SFP28 host ports (DAC controller) (1 port per controller, supported 8x 16/32 Gb FC SFP+ host ports (SW fiber controller, supported in bay 2/ port 2 only) 2x 40/100 Gb NVMe/RoCE QSFP28 host p (1 port per controller, supported in bay 2/ p Note: The controllers no longer offers base ports. 	C or SW fiber optics, LC) (4 ports per in bay 2/ port 2 only) r optics, LC) (4 ports per controller) (1 port per ports (DAC cable or SW fiber optics, MPO) port 2 only)		

Attribute	DE6400F (All-flash)	DE6400H (Hybrid)
Host operating systems	Microsoft Windows Server, Red Hat Enterprise Lin (SLES), VMware vSphere. Reference LSIC for det	
Performance (NVMe drives only)**	 Up to 670 000 random read IOPS (4 KB bl Up to 100 000 random write IOPS (4 KB bl Up to 20 GBps sequential read throughput Up to 7 GBps sequential write throughput. 	ocks).
Configuration maximums	 Maximum hosts/partitions: 512 Maximum volumes per partition: 256 Maximum volumes per system: 1024 Maximum logical volume: 4PB RAID capacity (dependent on drive capacit 30 drives (RAID 5 and RAID 6) All drives RAID 10 Maximum number of drives in a RAID volu 24 NVMe, 240 SAS (RAID 0 and R 24 NVMe, 30 SAS (all other RAID I RAID volumes per volume group: 256 Disk pools per system: 20 Volumes per disk pool: 1024 	me group: AID 1)
Cooling	Controller enclosure: Five cooling fans per enclosure DE600S expansion: Redundant cooling with two c DE120S, DE240S: Fans that are built into power s	ooling modules
Power supply	Two redundant hot-swap 1181 W (220 V) 2U24 cc also supports 2 power supply.	ontroller enclosure. Each expansion enclosure
Hot-swap parts	Controllers, I/O modules, drives, power supplies a	nd SFP+/SFP28/QSFP28 transceivers.
Management ports	 1x 1 GbE port (UTP, RJ-45) per controller 2x Serial console ports (RJ-45 and Micro-L 	JSB) for system configuration.
Management interfaces	System Manager web-based GUI; SAN Manager s SNMP, email, and syslog alerts; XClarity integration	
Security features	Secure Socket Layer (SSL), Secure Shell (SSH) for access control (RBAC), LDAP authentication.	or service only, user level security, role-based
Warranty and support	Three-year customer-replaceable unit and onsite I (NBD) parts delivered. Also available are 9x5 NBD 4-hour onsite response, or 6-hour or 24-hour comm Premier Support, and 1-year or 2-year post-warran	onsite response, 24x7 coverage with 2-hour or mitted repair (select areas), YourDrive YourData,
Software maintenance	Included in the base warranty and any Lenovo wa	rranty extensions.
Dimension (controller enclosure)	2U24 SFF enclosure: Height: 87 mm, Width: 447 r	nm, Depth: 543 mm (3.4 x 17.6 x 21.4 inches)
Dimension (expansion enclosure)	 2U24 SFF enclosure: Height: 85 mm, Widt 21.8 inches) 2U12 LFF enclosure: Height: 85 mm, Width 19.0 inches) 4U60 LFF enclosure: Height: 176 mm, Width 36.3 inches) 	h: 447 mm, Depth: 483 mm (3.3 x 17.6 x
Weight	 DE6400F and DE6400H 2U24 SFF control DE240S 2U24 SFF expansion enclosure (7 DE120S 2U12 LFF expansion enclosure (7 DE600S 4U60 LFF expansion enclosure (7 	7Y68): 27.44 kg (60.5 lb) 7Y63): 27.12 kg (59.8 lb)

* There is no support for 10k SAS drives.

** Estimated performance based on internal measurements

Controller enclosures

The following table lists the CTO base models for the ThinkSystem DE6400F and DE6400H.

		B B B B B B B B B B		0 7 0 · · ·
I ahle 4	ThinkSystem	10 + 6400 +	and DE6400H	CTO base models
	THINKOyoton			

Machine Type/Model	Base feature	Description
7DB6CTO1WW	7DB6	Lenovo ThinkSystem DE6400 All Flash NVMe 2U24
7DB6CTO2WW	7DB6	Lenovo ThinkSystem DE6400 Hybrid NVMe 2U24

Configuration notes:

• Note: No mixing of host protocols

The models of the ThinkSystem DE6400F and DE6400H ship with the following items:

- One chassis with the following components:
 - Two controllers
 - Two power supplies
 - Two host interface cards
- Rack Mount Kit
- 2 m USB Cable (USB Type A to Micro-USB)
- Two power cables:
 - Relationship models listed in this section:
 - 2U24 SFF: 1.5 m, 10A/100-250V, C13 to IEC 320-C14 rack power cables
 - CTO models: Customer-configured power cables

Controllers

The ThinkSystem DE6400F and DE6400H enclosures ship with two controllers, and each controller provides 16 GB system memory for a system total of 32 GB respectively. A *controller* provides interfaces for host connectivity, management, and internal drives, and it runs storage management software.

- Each controller has two bays or ports for host interface card (HIC).
- Each controller supports 1 x (optional) SAS expansion card in bay1/port1 (mini-SAS HD SFF-8644 connectors) for the attachment of the ThinkSystem DE Series expansion units. 4 ports per controller.

The following host interfaces can be added to the ThinkSystem DE6400F and DE6400H controller enclosures with HICs:

- 8x 10/25 GbE SFP28 ports (4 ports per HIC) for 10/25 Gb iSCSI connectivity (require optical transceivers or DAC cables that should be purchased for the HICs).
- 8x 16/32 Gb FC SFP+ ports (4 ports per HIC) for FC or NVMe/FC connectivity (require optical transceivers that should be purchased for the HICs).
- 4x 100Gb NVMe-IB/RoCE, SRP, QSFP28 ports (2 ports per HIC) for NVMe/RoCE connectivity (require optical transceivers or DAC cables that should be purchased for the HIC).

Configuration notes:

- Both controllers must have the same system memory: 16 GB.
- Two host interface cards are required for selection in bay2/port2 (one per controller).
- No mixing of host protocols
- Both controllers must have the same type of the host interface card installed (16/32 Gb FC SFP+, 10/25

Gb iSCSI SFP28, or 100 GbE NVMe/RoCE QSFP28), and both cards must have SFP+/SFP28/QSFP28 media of the same type (either optical transceivers or DAC cables, but not both types).

The following table lists the DE6400F and DE6400H controllers and supported connectivity options.

Table 5. DE6400F and DE6400H controllers and connectivity options

Part number	Feature code	Description	Maximum quantity per enclosure
Controllers	1		
None*	7DB6	Lenovo ThinkSystem DE6400 Controller 16GB	2
SAS expansion	on card		
4C57A72918	BHL2	Lenovo ThinkSystem DE6400/6600 HIC, 12Gb SAS EXP,4-ports	2
Host interface	cards		
4C57A85945	BT4B	Lenovo ThinkSystem DE 6400/6600 HIC, 10/25GbE iSCSI,4-ports	2
4C57A14374	B6WA	Lenovo ThinkSystem DE6400/6600 HIC, 16/32Gb NVMe Over FC,4-ports	2
4XC7A85322	BS3G	Lenovo ThinkSystem DE6400/6600 HIC, 100GB NVMe Over ROCE,2-Ports	2
Transceiver o	ptions		
4M17A13527	B4B2	Lenovo 10Gb iSCSI/16Gb FC Universal SFP+ Module	8
4M17A13529	B4B4	Lenovo 10/25GbE iSCSI SFP28 Module (for 10/25 Gb iSCSI HIC ports)	8
4M17A13528	B4B3	Lenovo 32Gb FC SFP+ Transceiver (for 32 Gb FC HIC ports)	8
OM4 cables for	or 16/32 G	b FC and 10/25 Gb iSCSI SW SFP+/SFP28 optical transceivers	
4Z57A10845	B2P9	Lenovo 0.5m LC-LC OM4 MMF Cable	8
4Z57A10846	B2PA	Lenovo 1m LC-LC OM4 MMF Cable	8
4Z57A10847	B2PB	Lenovo 3m LC-LC OM4 MMF Cable	8
4Z57A10848	B2PC	Lenovo 5m LC-LC OM4 MMF Cable	8
4Z57A10849	B2PD	Lenovo 10m LC-LC OM4 MMF Cable	8
4Z57A10850	B2PE	Lenovo 15m LC-LC OM4 MMF Cable	8
4Z57A10851	B2PF	Lenovo 25m LC-LC OM4 MMF Cable	8
4Z57A10852	B2PG	Lenovo 30m LC-LC OM4 MMF Cable	8
OM3 cables for	or 16/32 G	b FC and 10/25 Gb iSCSI SW SFP+/SFP28 optical transceivers	
00MN499	ASR5	Lenovo 0.5m LC-LC OM3 MMF Cable	8
00MN502	ASR6	Lenovo 1m LC-LC OM3 MMF Cable	8
00MN505	ASR7	Lenovo 3m LC-LC OM3 MMF Cable	8
00MN508	ASR8	Lenovo 5m LC-LC OM3 MMF Cable	8
00MN511	ASR9	Lenovo 10m LC-LC OM3 MMF Cable	8
00MN514	ASRA	Lenovo 15m LC-LC OM3 MMF Cable	8
00MN517	ASRB	Lenovo 25m LC-LC OM3 MMF Cable	8
00MN520	ASRC	Lenovo 30m LC-LC OM3 MMF Cable	8
DAC cables for	or iSCSI H	IC ports	
00D6288	A3RG	0.5m Passive DAC SFP+ Cable	8
90Y9427	A1PH	1m Passive DAC SFP+ Cable	8
00AY764	A51N	1.5m Passive DAC SFP+ Cable	8
00AY765	A51P	2m Passive DAC SFP+ Cable	8

Part number	Feature code	Description	Maximum quantity per enclosure
90Y9430	A1PJ	3m Passive DAC SFP+ Cable	8
90Y9433	A1PK	5m Passive DAC SFP+ Cable	8
00D6151	A3RH	7m Passive DAC SFP+ Cable	8
DAC cables for	or 25 Gb is	SCSI SFP28 HIC ports	
7Z57A03557	AV1W	Lenovo 1m Passive 25G SFP28 DAC Cable	8
7Z57A03558	AV1X	Lenovo 3m Passive 25G SFP28 DAC Cable	8
7Z57A03559	AV1Y	Lenovo 5m Passive 25G SFP28 DAC Cable	8
DAC cables for	or 100 Gb	NVMe/RoCE QSFP28 HIC ports	-
7Z57A03561	AV1Z	Lenovo 1m Passive 100G QSFP28 DAC Cable	4
7Z57A03562	AV20	Lenovo 3m Passive 100G QSFP28 DAC Cable	4
7Z57A03563	AV21	Lenovo 5m Passive 100G QSFP28 DAC Cable	4
SAS host con	nectivity ca	ables: Mini-SAS HD (controller) to Mini-SAS HD (host)	
00YL847	AU16	0.5m External MiniSAS HD 8644/MiniSAS HD 8644 Cable	8
00YL848	AU17	1m External MiniSAS HD 8644/MiniSAS HD 8644 Cable	8
00YL849	AU18	2m External MiniSAS HD 8644/MiniSAS HD 8644 Cable	8
00YL850	AU19	3m External MiniSAS HD 8644/MiniSAS HD 8644 Cable	8
1 GbE manag	ement por	ts	
00WE123	AVFW	0.75m Green Cat6 Cable	2
00WE127	AVFX	1.0m Green Cat6 Cable	2
00WE131	AVFY	1.25m Green Cat6 Cable	2
00WE135	AVFZ	1.5m Green Cat6 Cable	2
00WE139	AVG0	3m Green Cat6 Cable	2
90Y3718	A1MT	10m Green Cat6 Cable	2
90Y3727	A1MW	25m Green Cat6 Cable	2

* Factory-installed only.

Expansion enclosures

In the base configuration, the ThinkSystem DE6400F and DE6400H supports attachment of up to four expansions: 4xDE600S 4U60 LFF, or 4xDE240S 2U24 SFF, or 4xDE120S 2U12 LFF. These expansions can be mixed up to the aforementioned maximums.

Maximum drives:

- All Flash- 120 (1 x DE6400F controller NVMe + 4xDE240S SAS, SSD)
- Hybrid- 264 (1 x DE6400H controller NVMe + 4xDE600S SAS, SSD)

Note: DE120S and DE600S are not supported with All Flash controller.

The following table lists the CTO base models for the ThinkSystem DE Series expansion enclosures.

		Feature code		
Description	Machine Type/Model	European Union	Other markets	World Wide
Lenovo ThinkSystem Storage DE240S 2U24 Chassis (with 2x PSUs)	7Y68CTO1WW	BEY7	B38L	-
Lenovo ThinkSystem Storage DE120S 2U12 Chassis (with 2x PSUs)	7Y63CTO1WW	BEY6	B38M	-
Lenovo ThinkSystem Storage DE600S 4U60 Chassis (with 2x PSUs)	7Y69CTO2WW	-	-	BQ9W

Table 6. ThinkSystem DE240S, DE120S, and DE600S CTO base models

Configuration notes:

• For CTO models, two I/O expansion modules are selected by default in the configurator, and the selection cannot be changed.

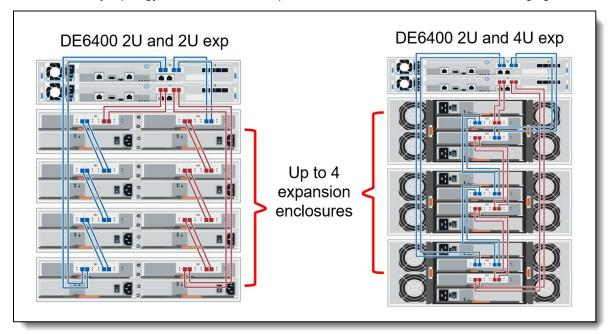
The models of the ThinkSystem DE240S, DE120S, and DE600S ship with the following items:

- One chassis with the following components:
 - Two I/O modules
 - Two power supplies
 - Two cooling modules (4U60 LFF only)
- Four 1 m MiniSAS HD 8644/MiniSAS HD 8644 cables (Models listed in Tables 6 and 7)
- Rack Mount Kit
- Quick Installation Guide
- Electronic Publications Flyer
- Two power cables:
 - CTO models: Customer-configured power cables

Each ThinkSystem DE Series expansion enclosure ships with two SAS I/O expansion modules. Each *I/O expansion module* provides four external 12 Gb SAS x4 ports (Mini-SAS HD SFF-8644 connectors labelled Port 1-4) that are used for connections to the ThinkSystem DE6400F and DE6400H and for daisy chaining the expansion enclosures between each other.

Two expansion ports on the Controller A are connected to the Ports 1 and 2 on the I/O Module A in the first expansion enclosure in the chain, and the Ports 3 and 4 on the I/O Module A in the first expansion enclosure are connected to the Ports 1 and 2 on the I/O Module A in the adjacent expansion enclosure, and so on.

Two expansion ports on the Controller B are connected to the Ports 1 and 2 on the I/O Module B in the last expansion enclosure in the chain, and the Ports 3 and 4 on the I/O Module B in the expansion enclosure are connected to the Ports 1 and 2 on the I/O Module B in the adjacent expansion enclosure, and so on.



The connectivity topology for the DE Series expansion enclosures is shown in the following figure.

Figure 8. ThinkSystem DE6400F and DE6400H expansion enclosure connectivity topology

The following table lists ordering information for the supported expansion enclosure connectivity options.

Description	Part number	Feature code	Quantity per one expansion enclosure
External MiniSAS HD 8644/MiniSAS HD 8644 0.5M Cable	00YL847	AU16	8
External MiniSAS HD 8644/MiniSAS HD 8644 1M Cable	00YL848	AU17	8
External MiniSAS HD 8644/MiniSAS HD 8644 2M Cable	00YL849	AU18	8
External MiniSAS HD 8644/MiniSAS HD 8644 3M Cable	00YL850	AU19	8

Configuration notes:

- Eight SAS cables are needed per each expansion enclosure (two SAS cables per I/O Module) for connections to the controller enclosure and for daisy chaining of the expansion enclosures.
- The length of the SAS cables that connect a 2U24 or 2U12 enclosure to an adjacent 4U60 enclosure should be at least 1 meter.

Drives

The ThinkSystem DE6400F and DE6400H controller enclosure support up to 24 NVMe drives.

Expansion enclosure support is as follows:

- The DE240S 2U24 SFF expansion enclosure supports 24 SFF drives.
- The DDE120S 2U12 LFF expansion enclosure supports 12 LFF drives.
- The DE600S 4U60 LFF expansion enclosure supports 60 LFF drives.

Shipping requirement: 2U12 and 2U24 enclosures can be shipped with all drive bays populated, however the 4U60 enclosures must be shipped with drives removed.

The following table lists supported drive options for the ThinkSystem DE6400F and DE6400H controller enclosure.

Part number	Feature code	Description	Maximum quantity per 2U24 SFF enclosure		
Single 1DWD	2.5" NVME	SED			
4XB7A38085	B6WC	Lenovo ThinkSystem DE 1.9TB 1DWD 2.5" NVME SED 2U24	24		
4XB7A38087	B6WE	Lenovo ThinkSystem DE 3.8TB 1DWD 2.5" NVME SED 2U24	24		
4XB7A38093	B6WL	Lenovo ThinkSystem DE 7.6TB 1DWD 2.5" NVME SED 2U24	24		
4XB7A38095	B6WN	Lenovo ThinkSystem DE 15.3TB 1DWD 2.5" NVME SED 2U24	24		
Single 1DWD	2.5" NVME	SED FIPS			
4XB7A38089	B6WG	Lenovo ThinkSystem DE 3.8TB 1DWD 2.5" NVME SED FIPS 2U24	24		
Six drive pack	s 2.5" NVM	E SED			
4XB7A38086	B6WD	Lenovo ThinkSystem DE 11.4TB Pack (6x 1.9TB NVME SED)	4		
4XB7A38094	B6WM	Lenovo ThinkSystem DE 45.6TB Pack (6x 7.6TB NVME SED)	4		
4XB7A38096	B6WP	Lenovo ThinkSystem DE 91.8TB Pack (6x 15.3TB NVME SED)	4		
4XB7A38088	B6WF	Lenovo ThinkSystem DE 22.8TB Pack (6x 3.8TB NVME SED)	4		
Six drive pack	Six drive packs 2.5" NVME SED FIPS				
4XB7A38090	B6WH	Lenovo ThinkSystem DE 22.8TB Pack (6x 3.8TB NVME SED FIPS)	4		

Table 8. DE6400 2U24 SFF controller enclosure drive options

The following table lists supported drive options for the DE240S 2U24 SFF expansion enclosure.

Table 9. Drive options for the DE240S 2U24 SFF expansion enclosure.

Part number	Feature code	Description	Maximum quantity per 2U24 SFF enclosure		
2.5-inch 12 Gt	ops SAS hot	t-swap SSDs (1 DWPD)			
4XB7A74948	BKUQ	Lenovo ThinkSystem DE Series 960GB 1DWD 2.5" SSD 2U24	24		
4XB7A74951	BKUT	Lenovo ThinkSystem DE Series 1.92TB 1DWD 2.5" SSD 2U24	24		
4XB7A74955	BKUK	Lenovo ThinkSystem DE Series 3.84TB 1DWD 2.5" SSD 2U24	24		
4XB7A14176	B4RY	Lenovo ThinkSystem DE Series 7.68TB 1DWD 2.5" SSD 2U24	24		
4XB7A14110	B4CD	Lenovo ThinkSystem DE Series 15.36TB 1DWD 2.5" SSD 2U24	24		
2.5-inch 12 Gt	2.5-inch 12 Gbps SAS hot-swap FIPS SSDs (1 DWPD)				
4XB7A88469	BWCJ	Lenovo ThinkSystem DE Series 3.84TB 1DWD 2.5" SSD FIPS 2U24	24		

The following table lists supported drive pack options for the DE240S 2U24 SFF expansion enclosure.

Table 10. DE240S 2U24 SFF expansion enclosure drive pack options.

Part number	Feature code	Description	Maximum quantity per 2U24 SFF enclosure		
2.5-inch 12 G	ops SAS hot	t-swap SSDs			
4XB7A74950	BKUS	Lenovo ThinkSystem DE6000F 11.52TB Pack (12x 960GB SSD)	2		
4XB7A74949	BKUR	Lenovo ThinkSystem DE Series 11.52TB Pack (12x 960GB SSD)	2		
4XB7A74953	BKUV	Lenovo ThinkSystem DE6000F 23.04TB Pack (12x 1.92TB SSD)	2		
4XB7A74952	BKUU	Lenovo ThinkSystem DE Series 23.04TB Pack (12x 1.92TB SSD)	2		
4XB7A74956	BKUL	Lenovo ThinkSystem DE Series 46.08TB Pack (12x 3.84TB SSD)	2		
4XB7A74957	BKUM	Lenovo ThinkSystem DE6000F 46.08TB Pack (12x 3.84TB SSD)	2		
4XB7A14238	B4RW	Lenovo ThinkSystem DE Series 92TB SSD Pack (12x 7.68TB SSD)	2		
4XB7A14239	B4S0	Lenovo ThinkSystem DE6000F 92TB SSD Pack (12x 7.68TB SSD)	2		
FIPS SSDs	FIPS SSDs				
4XB7A88471	BWCL	Lenovo ThinkSystem DE6000F 46TB FIPS Pack (12x 3.84TB FIPS SSDs)	2		
4XB7A88470	BWCK	Lenovo ThinkSystem DE Series 46TB FIPS Pack (12x 3.84TB FIPS SSDs)	2		

The following table lists supported drive options for the DE120S 2U12 LFF expansion enclosure.

Table 11. Drive options for the DE120S 2U12 LFF expansion enclosure.

Part number	Feature code	Description	Maximum quantity per 2U12 LFF enclosure	
3.5-inch 12 Gt	ops NL SAS	hot-swap HDDs		
4XB7A14099	B4C3	Lenovo ThinkSystem DE Series 4TB 7.2K 3.5" HDD 2U12	12	
4XB7A14101	B4C5	Lenovo ThinkSystem DE Series 8TB 7.2K 3.5" HDD 2U12	12	
4XB7A14104	B4C8	Lenovo ThinkSystem DE Series 12TB 7.2K 3.5" HDD 2U12	12	
4XB7A74942	BHDP	Lenovo ThinkSystem DE Series 18TB 7.2K 3.5" HDD 2U12	12	
3.5-inch 12 Gt	ops NL SAS	hot-swap FIPS HDDs (SED HDDs)		
4XB7A14103	B4C7	Lenovo ThinkSystem DE Series 10TB 7.2K 3.5" HDD FIPS 2U12	12	
3.5-inch 12 Gt	3.5-inch 12 Gbps SAS hot-swap FIPS SSDs (1 DWPD) (2.5" drive in a 3.5" tray)			
4XB7A88501	BWCI	Lenovo ThinkSystem DE Series 3.84TB 1DWD 2.5" SSD FIPS 2U12	12	

The following table lists supported drive options for the DE600S 4U60 LFF expansion enclosure.

Table 12. Drive options for the DE600S 4U60 LFF expansion enclosure.

Part number	Feature code	Description	Maximum quantity per 4U60 LFF enclosure		
3.5-inch 12 Gt	3.5-inch 12 Gbps NL SAS hot-swap HDDs				

Part number	Feature code	Description	Maximum quantity per 4U60 LFF enclosure		
4XB7A14124	B4GG	Lenovo ThinkSystem DE Series 4TB 7.2K 3.5" HDD 4U60	60		
4XB7A14125	B4GH	Lenovo ThinkSystem DE Series 8TB 7.2K 3.5" HDD 4U60	60		
4XB7A14128	B4GL	Lenovo ThinkSystem DE Series 12TB 7.2K 3.5" HDD 4U60	60		
4XB7A74943	BHDQ	Lenovo ThinkSystem DE Series 18TB 7.2K 3.5" HDD 4U60	60		
4XB7A88038	BW1Y	Lenovo ThinkSystem DE Series 22TB 7.2K 3.5" HDD 4U60	60		
3.5-inch 12 Gt	ops NL SAS	hot-swap FIPS HDDs (SED HDDs)			
4XB7A14127	B4GK	Lenovo ThinkSystem DE Series 10TB 7.2K 3.5" HDD FIPS 4U60	60		
3.5-inch 12 Gt	3.5-inch 12 Gbps SAS hot-swap SSDs (1 DWPD) (2.5" drive in a 3.5" tray)				
4XB7A86719	BUC8	Lenovo Lenovo ThinkSystem DE Series 1.92TB 1DWD SAS SSD 4U60	60		
3.5-inch 12 Gt	ops SAS hot	t-swap FIPS SSDs (SED SSDs) (1 DWPD) (2.5" drive in a 3.5" tray)			
4XB7A88506	BWCM	Lenovo ThinkSystem DE Series 3.84TB 1DWD 2.5" SSD FIPS 4U60	60		

The following table lists supported drive pack options for the DE600S 4U60 LFF Expansion Enclosure.

Table 13, DE600S 4	U60 LFF expansion er	closure drive pack options

Part number	Feature code	Description	Maximum quantity per 4U60 LFF enclosure
3.5-inch 12 G	ops NL SAS	hot-swap HDDs	
4XB7A74945	BHDS	Lenovo ThinkSystem DE6000H/DE6400H/DE6600H 360TB HDD Pack (20x 18TB HDDs)	3
4XB7A88043	BW1L	Lenovo ThinkSystem DE6000H/DE6400H/DE6600H 440TB HDD Pack (20x 22TB HDDs)	3
3.5-inch 12 G	ops SAS hot	t-swap SSD packs (1 DWPD) (2.5" drive in a 3.5" tray)	
4XB7A86721	BUCA	Lenovo ThinkSystem DE6000H/DE6400H/DE6600H 38.4TB Pack (20x 1.92TB SAS SSDs) (2.5" drive in a 3.5" tray)	3
FIPS SSDs			
4XB7A88508	BWCP	Lenovo ThinkSystem DE6000H 76.8TB FIPS Pack (20x 3.84TB FIPS SSDs) (2.5" drive in a 3.5" tray)	3
4XB7A88507	BWCN	Lenovo ThinkSystem DE Series 76.8TB FIPS Pack (20x 3.84TB FIPS SSDs) (2.5" drive in a 3.5" tray)	3

Configuration notes:

- For DE6400F storage system no HDD drives, SSDs only. A single DE6400F storage system can support a maximum of 120 SSDs.
- For hybrid (NL-SAS and SSDs).
- A minimum of 20 drives is required for each 4U60 LFF enclosure (the front row of each drawer must be populated with four drives).
- Intermix of FIPS drives and non-FIPS drives is supported within the system.

Software

The following functions are included with every ThinkSystem DE6400F and DE6400H:

- **RAID levels 0, 1, 3, 5, 6, and 10**: Provide the flexibility to choose the level of performance and data protection required.
- **Dynamic Disk Pools (DDP) technology**: Helps improve performance and availability with significantly faster rebuild time and reduced exposure to multiple drive failures by allowing data and built-in spare capacity to be distributed across all physical drives in the storage pool.
- All Flash Array (AFA) capability: Meets the demand for higher speed storage and provide higher IOPS and bandwidth with lower power usage and total cost of ownership than hybrid or HDD-based solutions.
- **Snapshots**: Enables creation of copies of data for backup, parallel processing, testing, and development, and have the copies available almost immediately (up to 1024 snapshot targets per DE6400 system).
- Encryption: Provides encryption for data at rest for enhanced data security with the optional FIPS 140-2 Level 2 drives and embedded key management (AES-256) or an external key management server.
- Automatic load balancing: Provides automated I/O workload balancing of I/O traffic from the hosts across both controllers.
- **Data assurance:** Ensures industry-standard T10-PI end-to-end data integrity in the storage system (from the host ports to the drives).
- **Dynamic volume and capacity expansion:** Allows the capacity of a volume to be expanded by adding new physical drives or making use of unused space on existing drives.

Software maintenance is included in the ThinkSystem DE6400F and DE6400H base warranty and optional warranty extensions, which provides 3-year software support with the option to extend it up to 5 years in 1-year or 2-year increments (see Warranty and support for details).

The following additional features in SAN OS 11.80 are supported with every ThinkSystem DE6400F and DE6400H:

- Increase SSD Read Cache maximum (60% increase from 5TB to 8TB)
 - Increase max from 5 to 8 TB (based on two 3.8TB) at a minimum on all platforms.
- Strengthen digital signature method for SAN OS package
 All downloadable firmware is bundled in the same format (an RCB file).
- Support SSD Read Cache
 - With HDD expansion, allow SSD read cache to be configured.
 - Using the NVMe drives as the SSD read cache for HDDs in the SAS expansion.
- iSCSi/FC async remote mirroring
 - Support ARVM on DE6400/DE6600, both NVMe and SAS based volumes.
 - Basic target is another DE6400 or DE6600 system. Include mirroring SAS expansion drives to existing DE SAS drives.
 - Like block size mirrors to like block size. i.e.NVMe 4Kn volumes mirror only to another 4Kn volume, and 512e to 512e.
 - iSCSi/FC is the only host connection.
- Optimization of DDP Error overhead calculation algorithm
 - Cap the number of error overhead stripes to 300 from the percentage-based calculation we do today.

Management

The DE6400F and DE6400H supports the following management interfaces:

- ThinkSystem System Manager, a web-based interface via HTTPS for single-system management, that runs on the storage system itself and requires only a supported browser, so there is no need for a separate console or plug-in. For more information, see the System Manager Online Help.
- ThinkSystem SAN Manager, a host-installed GUI-based application, for centralized management of multiple storage systems. For more information, see the SAN Manager Online Help.
- ThinkSystem DE Series Storage Plugin for vCenter. For more information, see the DE Series vCenter Plugin Online Help.
- Command line interface (CLI) via SSH or through serial console. For more information, see the CLI Online Help.
- Syslog, SNMP, and e-mail notifications.
- Optional Lenovo XClarity Administrator support for discovery, inventory, and monitoring.

Power supplies and cables

The ThinkSystem DE Series 2U24 SFF enclosures ship with two redundant hot-swap 1181W (200 - 240V) standard AC power supplies, each with an IEC 320-C14 connector:

The ThinkSystem DE Series 4U60 LFF enclosures ship with two redundant hot-swap 2325 W (200 - 240 V) Platinum AC power supplies, each with an IEC 320-C20 connector.

Power consumption: Controller enclosures run on (200 - 240V) power and expansion enclosures will operate up to 240 V. Please contact your Lenovo sales representative for further assistance.

The CTO models require the selection of two power cables.

The following table lists the rack power cable and line cord options that can be ordered for the DE Series 2U24 SFF enclosures (two power cords per enclosure).

Description	Part number	Feature code
Rack power cables		
1.0m, 10A/100-250V, C13 to IEC 320-C14 Rack Power Cable	00Y3043	A4VP
1.0m, 13A/100-250V, C13 to IEC 320-C14 Rack Power Cable	4L67A08367	B0N5
1.5m, 10A/100-250V, C13 to IEC 320-C14 Rack Power Cable	39Y7937	6201
1.5m, 13A/100-250V, C13 to IEC 320-C14 Rack Power Cable	4L67A08368	B0N6
2.0m, 10A/100-250V, C13 to IEC 320-C14 Rack Power Cable	4L67A08365	B0N4
2.0m, 13A/125V-10A/250V, C13 to IEC 320-C14 Rack Power Cable	4L67A08369	6570
2.8m, 10A/100-250V, C13 to IEC 320-C14 Rack Power Cable	4L67A08366	6311
2.8m, 13A/125V-10A/250V, C13 to IEC 320-C14 Rack Power Cable	4L67A08370	6400
2.8m, 10A/100-250V, C13 to IEC 320-C20 Rack Power Cable	39Y7938	6204
4.3m, 10A/100-250V, C13 to IEC 320-C14 Rack Power Cable	39Y7932	6263
4.3m, 13A/125V-10A/250V, C13 to IEC 320-C14 Rack Power Cable	4L67A08371	6583
Line cords	-	
Argentina 2.8m, 10A/250V, C13 to IRAM 2073 Line Cord	39Y7930	6222
Argentina 4.3m, 10A/250V, C13 to IRAM 2073 Line Cord	81Y2384	6492

Description	Part number	Feature code		
Australia/New Zealand 2.8m, 10A/250V, C13 to AS/NZS 3112 Line Cord	39Y7924	6211		
Australia/New Zealand 4.3m, 10A/250V, C13 to AS/NZS 3112 Line Cord	81Y2383	6574		
Brazil 2.8m, 10A/250V, C13 to NBR 14136 Line Cord	69Y1988	6532		
Brazil 4.3m, 10A/250V, C13 to NBR14136 Line Cord	81Y2387	6404		
China 2.8m, 10A/250V, C13 to GB 2099.1 Line Cord	39Y7928	6210		
China 4.3m, 10A/250V, C13 to GB 2099.1 Line Cord	81Y2378	6580		
Denmark 2.8m, 10A/250V, C13 to DK2-5a Line Cord	39Y7918	6213		
Denmark 4.3m, 10A/250V, C13 to DK2-5a Line Cord	81Y2382	6575		
Europe 2.8m, 10A/250V, C13 to CEE7-VII Line Cord	39Y7917	6212		
Europe 4.3m, 10A/250V, C13 to CEE7-VII Line Cord	81Y2376	6572		
India 2.8m, 10A/250V, C13 to IS 6538 Line Cord	39Y7927	6269		
India 4.3m, 10A/250V, C13 to IS 6538 Line Cord	81Y2386	6567		
Israel 2.8m, 10A/250V, C13 to SI 32 Line Cord	39Y7920	6218		
Israel 4.3m, 10A/250V, C13 to SI 32 Line Cord	81Y2381	6579		
Italy 2.8m, 10A/250V, C13 to CEI 23-16 Line Cord	39Y7921	6217		
Italy 4.3m, 10A/250V, C13 to CEI 23-16 Line Cord	81Y2380	6493		
Japan 2.8m, 12A/125V, C13 to JIS C-8303 Line cord	46M2593	A1RE		
Japan 2.8m, 12A/250V, C13 to JIS C-8303 Line Cord	4L67A08357	6533		
Japan 4.3m, 12A/125V, C13 to JIS C-8303 Line Cord	39Y7926	6335		
Japan 4.3m, 12A/250V, C13 to JIS C-8303 Line Cord	4L67A08362	6495		
Korea 2.8m, 12A/250V, C13 to KS C8305 Line Cord	39Y7925	6219		
Korea 4.3m, 12A/250V, C13 to KS C8305 Line Cord	81Y2385	6494		
South Africa 2.8m, 10A/250V, C13 to SABS 164 Line Cord	39Y7922	6214		
South Africa 4.3m, 10A/250V, C13 to SABS 164 Line Cord	81Y2379	6576		
Switzerland 2.8m, 10A/250V, C13 to SEV 1011-S24507 Line Cord	39Y7919	6216		
Switzerland 4.3m, 10A/250V, C13 to SEV 1011-S24507 Line Cord	81Y2390	6578		
Taiwan 2.8m, 10A/125V, C13 to CNS 10917-3 Line Cord	23R7158	6386		
Taiwan 2.8m, 10A/250V, C13 to CNS 10917-3 Line Cord	81Y2375	6317		
Taiwan 2.8m, 15A/125V, C13 to CNS 10917-3 Line Cord	81Y2374	6402		
Taiwan 4.3m, 10A/125V, C13 to CNS 10917-3 Line Cord	4L67A08363	AX8B		
Taiwan 4.3m, 10A/250V, C13 to CNS 10917-3 Line Cord	81Y2389	6531		
Taiwan 4.3m, 15A/125V, C13 to CNS 10917-3 Line Cord	81Y2388	6530		
United Kingdom 2.8m, 10A/250V, C13 to BS 1363/A Line Cord 39Y7923				
United Kingdom 4.3m, 10A/250V, C13 to BS 1363/A Line Cord 81Y2377				
United States 2.8m, 10A/125V, C13 to NEMA 5-15P Line Cord 90Y3016				
United States 2.8m, 10A/250V, C13 to NEMA 6-15P Line Cord 46M2592				
United States 2.8m, 13A/125V, C13 to NEMA 5-15P Line Cord 00WH545				
United States 4.3m, 10A/125V, C13 to NEMA 5-15P Line Cord 4L67A08359				
United States 4.3m, 10A/250V, C13 to NEMA 6-15P Line Cord 4L67A08361				
United States 4.3m, 13A/125V, C13 to NEMA 5-15P Line Cord 4L67A08360				

The following table lists the rack power cable and line cord options that can be ordered for the DE Series 4U60 LFF enclosures (two power cords per enclosure).

Table 15. Power cables for DE Series 4U60 enclosures

Description	Part number	Feature code
Rack power cables		
2.0m, 16A/100-250V, C19 to IEC 320-C20 Rack Power Cable	None*	B4L2
2.5m, 16A/100-250V, C19 to IEC 320-C20 Rack Power Cable	39Y7916	6252
Line cords		
Argentina 4.3m, 16A/250V, C19 to IRAM 2073 Line Cord	40K9777	6276
Australia/New Zealand 4.3m, 15A/250V, C19 to AS/NZS 3112 Line Cord	40K9773	6284
Brazil 4.3m, 16A/250V, C19 to NBR 14136 Line Cord	40K9775	6277
China 4.3m, 16A/250V, C19 to GB2099.1 Line Cord	40K9774	6288
Denmark/Switzerland 4.3m, 16A/250V, C19 to IEC 309 P+N+G Line Cord	40K9769	6283
Europe 4.3m, 16A/250V, C19 to CEE7-VII Line Cord	40K9766	6279
India 4.3m, 16A/250V, C19 to IS6538 Line Cord	40K9776	6285
Israel 4.3m, 16A/250V, C19 to SI 32 Line Cord	40K9771	6282
Italy 4.3m, 16A/250V, C19 to CEI 23-16 Line Cord	40K9768	6281
Japan 4.3m, 15A/200V, C19 to JIS C-8303 Line Cord	41Y9233	6291
Korea 4.3m, 15A/250V, C19 to KSC 8305 Line Cord	41Y9231	6289
South Africa 4.3m, 16A/250V, C19 to SABS 164 Line Cord	40K9770	6280
Switzerland 4.3m, 16A/250V, C19 to SEV 1011 Line Cord	81Y2391	6549
Taiwan 4.3m, 16A/250V, C19 to CNS 10917-3 Line Cord	41Y9230	6287
United Kingdom 4.3m, 13A/250V, C19 to BS 1363/A Line Cord	40K9767	6278
United States 4.3m, 15A/250V, C19 to NEMA 6-15P Line Cord	00D7197	A1NV
United States 4.3m, 18A/250V, C19 to NEMA L6-20P Line Cord	40K9772	6275

* CTO only.

Rack installation

The individually shipped ThinkSystem DE Series 2U12 enclosures come with the ThinkSystem Storage Rack Mount Kit 2U12, and the individually shipped ThinkSystem DE Series 2U24 and 4U60 enclosures come with the ThinkSystem Storage Rack Mount Kit 2U24/4U60. These rack mount kits are listed in the following table.

Table 16.	4-post rack	mount kits
-----------	-------------	------------

Description	Feature code	Quantity
Lenovo ThinkSystem Storage Rack Mount Kit 2U12	B38X	1

When the ThinkSystem DE Series enclosures are factory-integrated and shipped installed in a rack cabinet, the rack mount kits that support Ship-in-Rack (SIR) capabilities are derived by the configurator. The SIR-capable rack mount kits are listed in the following table.

Table 17. 4-post SIR rack mount kits

Description	Feature code	Quantity
Lenovo ThinkSystem Storage Rack Mount Kit 2U12	B38X	1
Lenovo ThinkSystem Storage SIR Rack Mount Kit (for 2U24 enclosures)	B6TH	1
DE 4U Adjustable Rail Kit (SIR)	B742	1

The following table summarizes the rack mount kit features and specifications.

Table 18. Rack mount kit features and specifications summary

	Screw-in fixed rail with adjustable depth			
Attribute	2U12	2U24/4U60	2U24 SIR	4U SIR
Feature code	B38X	B38Y	B6TH	B742
Enclosure support	DE120S	DE6400F and DE6400H 2U DE240S DE600S‡	DE6400F and DE6400H 2U DE240S	DE600S‡
Rail type	Fixed (static) with adjustable depth	Fixed (static) with adjustable depth	Fixed (static) with adjustable depth	Fixed (static) with adjustable depth
Tool-less installation	No	No	No	No
In-rack maintenance	Yes*	Yes*	Yes*	Yes*
Ship-in-rack (SIR) support	Yes	No	Yes	Yes
1U PDU support	Yes	Yes	Yes	Yes
0U PDU support	Limited**	Limited**	Limited**	Limited**
Rack type	IBM or Lenovo 4-post, IEC standard-compliant			
Mounting holes	Square or round	Square or round	Square or round	Square or round
Mounting flange thickness	2 mm (0.08 in.) – 3.3 mm (0.13 in.)	2 mm (0.08 in.) – 3.3 mm (0.13 in.)	2 mm (0.08 in.) – 3.3 mm (0.13 in.)	2 mm (0.08 in.) – 3.3 mm (0.13 in.)
Distance between front and rear mounting flanges [^]	605 mm (23.8 in.) – 812.8 mm (32 in.)	605 mm (23.8 in.) – 812.8 mm (32 in.)	605 mm (23.8 in.) – 812.8 mm (32 in.)	605 mm (23.8 in.) – 812.8 mm (32 in.)

‡ The rack cabinet must be at least 1100 mm (43.31 in.) deep for 4U60 enclosures.

* The majority of the enclosure components can be serviced from the front or rear of the enclosure, which does not require the removal of the enclosure from the rack cabinet.

^ Measured when mounted on the rack, from the front surface of the front mounting flange to the rear most point of the rail.

^{**} If a 0U PDU is used, the rack cabinet must be at least 1000 mm (39.37 in.) deep for 2U12 and 2U24 enclosures, or at least 1200 mm (47.24 in.) deep for 4U60 enclosures.

Physical specifications

The DE6400F and DE6400H 2U24 SFF enclosure:

- Height: 87 mm (3.4 in.)
- Width: 447 mm (17.6 in.)
- Depth: 543 mm (21.4 in.)

The ThinkSystem DE Series 2U24 SFF enclosures have the following dimensions:

- Height: 85 mm (3.3 in.)
- Width: 449 mm (17.7 in.)
- Depth: 553 mm (21.8 in.)

The ThinkSystem DE Series 2U12 LFF enclosures have the following dimensions:

- Height: 85 mm (3.3 in.)
- Width: 447 mm (17.6 in.)
- Depth: 483 mm (19.0 in.)

The ThinkSystem DE Series 4U60 LFF enclosures have the following dimensions:

- Height: 174 mm (6.9 in.)
- Width: 449 mm (17.7 in.)
- Depth: 922 mm (36.3 in.)

Weights of enclosures (fully configured):

- DE6400F and DE6400H 2U24 SFF controller enclosure (7DB6): 25.07 kg (55.3 lb)
- DE240S 2U24 SFF expansion enclosure (7Y68): 27.44 kg (60.5 lb)
- DE120S 2U12 LFF expansion enclosure (7Y63): 27.12 kg (59.8 lb)
- DE600S 4U60 LFF expansion enclosure (7Y69): 112.2 kg (247.4 lb)

Operating environment

The ThinkSystem DE Series 2U24 SFF and 4U60 LFF enclosures are supported in the following environment:

- Air temperature:
 - Operating:
 - DE240S 2U24 SFF: 5 °C 45 °C (41 °F 113 °F)
 - DE120S 2U12 LFF: 10 °C 40 °C (50 °F 104 °F)
 - Non-operating: -10 °C +50 °C (14 °F 122 °F)
 - Maximum altitude: 3050 m (10,000 ft)
- Relative humidity:
 - Operating: 8% 90% (non-condensing)
 - Non-operating: 10% 90% (non-condensing)
- Electrical power:
 - 200 to 240 V AC (nominal); 50 Hz / 60 Hz
- Acoustical noise emission:
 - DE600S 4U60 SFF: 7.2 bels
 - DE240S 2U24 SFF and DE120S 2U12 LFF: 6.6 bels

The following table lists the maximum enclosure power load, inlet current, and heat output based on the source voltage.

Table 19. Enclosure power load, inlet current, and heat output

Enclosure	Source voltage (nominal)	Maximum power load	Current per inlet	Heat output
DE6400F and DE6400H 2U24 SFF	200 - 220 V AC	1150 W	5.48 A	4030 BTU/hour
DE240S 2U24 SFF	200 - 240 V AC	382 W	2.02 A	1304 BTU/hour
DE120S 2U12 LFF	200 - 240 V AC	300 W	1.58 A	1024 BTU/hour
DE600S 4U60 LFF	200 - 240 V AC	1446 W	7.62 A	4934 BTU/hour

Warranty and support

The ThinkSystem DE Series enclosures have a three-year customer-replaceable unit (CRU) and onsite limited (for field-replaceable units [FRUs] only) warranty with standard call center support during normal business hours and 9x5 Next Business Day Parts Delivered.

Lenovo's additional support services provide a sophisticated, unified support structure for a customer's data center, with an experience consistently ranked number one in customer satisfaction worldwide.

The following Lenovo support services are available:

- **Premier Support** provides a Lenovo-owned customer experience and delivers direct access to technicians skilled in hardware, software, and advanced troubleshooting, in addition to the following capabilities:
 - Direct technician-to-technician access through a dedicated phone line.
 - 24x7x365 remote support.
 - Single point of contact service.
 - End to end case management.
 - 3rd Party collaborative software support.
 - Online case tools and live chat support.
 - On-demand remote system analysis.
- Warranty Upgrades (Preconfigured Support) are available to meet the on-site response time targets that match the criticality of customer's systems:
 - 3, 4, or 5 years of service coverage.
 - 1-year or 2-year post-warranty extensions.
 - **Foundation Service:** 9x5 service coverage with next business day onsite response, with optional YourDrive YourData.
 - **Essential Service:** 24x7 service coverage with 4-hour onsite response or 24-hour committed repair (available only in select regions), with optional YourDrive YourData.
 - Advanced Service: 24x7 service coverage with 2-hour onsite response or 6-hour committed repair (available only in select regions), with optional YourDrive YourData.

• Managed Services

Lenovo Managed Services provide continuous 24x7 remote monitoring (plus 24x7 call center availability) and proactive management of a customer's data center using state of the art tools, systems, and practices by a team of highly skilled and experienced Lenovo services professionals.

Quarterly reviews check error logs, verify firmware and operating system device driver levels, and software as needed. Lenovo will also maintain records of latest patches, critical updates, and firmware levels, to ensure customer's systems are providing business value through optimized performance.

• Technical Account Management (TAM)

A Lenovo Technical Account Manager helps customers optimize operations of their data centers based on a deep understanding of customer's business. Customers gain direct access to a Lenovo TAM, who serves as their single point of contact to expedite service requests, provide status updates, and furnish reports to track incidents over time. Also, a TAM helps proactively make service recommendations and manage service relationship with Lenovo to make certain that customer's needs are met.

• YourDrive YourData

Lenovo's YourDrive YourData service is a multi-drive retention offering that ensures that customer's data is always under their control, regardless of the number of drives that are installed in their Lenovo system. In the unlikely event of a drive failure, customers retain possession of their drive while Lenovo replaces the failed drive part. Customer's data stays safely on customer premises, in their hands. The YourDrive YourData service can be purchased in convenient bundles with Foundation, Essential, or Advanced Service upgrades and extensions.

• Health Check

Having a trusted partner who can perform regular and detailed health checks is central to maintaining efficiency and ensuring that customer systems and business are always running at their best. Health Check supports Lenovo-branded server, storage, and networking devices, as well as select Lenovo-supported products from other vendors that are sold by Lenovo or a Lenovo-Authorized Reseller.

Some regions might have different warranty terms and conditions than the standard warranty. This is due to local business practices or laws in the specific region. Local service teams can assist in explaining region-specific terms when needed. Examples of region-specific warranty terms are second or longer business day parts delivery or parts-only base warranty.

If warranty terms and conditions include onsite labor for repair or replacement of parts, Lenovo will dispatch a service technician to the customer site to perform the replacement. Onsite labor under base warranty is limited to labor for replacement of parts that have been determined to be field-replaceable units (FRUs). Parts that are determined to be customer-replaceable units (CRUs) do not include onsite labor under base warranty.

If warranty terms include parts-only base warranty, Lenovo is responsible for delivering only replacement parts that are under base warranty (including FRUs) that will be sent to a requested location for self-service. Parts-only service does not include a service technician being dispatched onsite. Parts must be changed at customer's own cost and labor and defective parts must be returned following the instructions supplied with the spare parts.

Lenovo support services are region-specific. Not all support services are available in every region. For information about Lenovo support services that are available in a specific region, refer to the following resources:

- Service part numbers in Data Center Solution Configurator (DCSC): http://dcsc.lenovo.com/#/services
- Lenovo Services Availability Locator https://lenovolocator.com/

For service definitions, region-specific details, and service limitations, refer to the following documents:

- Lenovo Statement of Limited Warranty for Infrastructure Solutions Group (ISG) Servers and System Storage http://pcsupport.lenovo.com/us/en/solutions/ht503310
- Lenovo Data Center Services Agreement
 - http://support.lenovo.com/us/en/solutions/ht116628

Services

Lenovo Data Center Services empower you at every stage of your IT lifecycle. From expert advisory and strategic planning to seamless deployment and ongoing support, we ensure your infrastructure is built for success. Our comprehensive services accelerate time to value, minimize downtime, and free your IT staff to focus on driving innovation and business growth.

Note: Some service options may not be available in all markets or regions. For more information, go to https://lenovolocator.com/. For information about Lenovo service upgrade offerings that are available in your region, contact your local Lenovo sales representative or business partner.

In this section:

- Lenovo Advisory Services
- Lenovo Plan & Design Services
- Lenovo Deployment, Migration, and Configuration Services
- Lenovo Support Services
- Lenovo Managed Services
- Lenovo Sustainability Services

Lenovo Advisory Services

Lenovo Advisory Services simplify the planning process, enabling customers to build future-proofed strategies in as little as six weeks. Consultants provide guidance on projects including VM migration, storage, backup and recovery, and cost management to accelerate time to value, improve cost efficiency, and build a flexibly scalable foundation.

Assessment Services

An Assessment helps solve your IT challenges through an onsite, multi-day session with a Lenovo technology expert. We perform a tools-based assessment which provides a comprehensive and thorough review of a company's environment and technology systems. In addition to the technology based functional requirements, the consultant also discusses and records the non-functional business requirements, challenges, and constraints. Assessments help organizations like yours, no matter how large or small, get a better return on your IT investment and overcome challenges in the ever-changing technology landscape.

• Design Services

Professional Services consultants perform infrastructure design and implementation planning to support your strategy. The high-level architectures provided by the assessment service are turned into low level designs and wiring diagrams, which are reviewed and approved prior to implementation. The implementation plan will demonstrate an outcome-based proposal to provide business capabilities through infrastructure with a risk-mitigated project plan.

Lenovo Plan & Design Services

Unlock faster time to market with our tailored, strategic design workshops to align solution approaches with your business goals and technical requirements. Leverage our deep solution expertise and end-to-end delivery partnership to meet your goals efficiently and effectively.

Lenovo Deployment, Migration, and Configuration Services

Optimize your IT operations by shifting labor-intensive functions to Lenovo's skilled technicians for seamless on-site or remote deployment, configuration, and migration. Enjoy peace of mind, faster time to value, and comprehensive knowledge sharing with your IT staff, backed by our best-practice methodology.

• Deployment Services for Storage and ThinkAgile

A comprehensive range of remote and onsite options tailored specifically for your business needs to ensure your storage and ThinkAgile hardware are fully operational from the start.

• Hardware Installation Services

A full-range, comprehensive setup for your hardware, including unpacking, inspecting, and positioning components to ensure your equipment is operational and error-free for the most seamless and efficient installation experience, so you can quickly benefit from your investments.

• DM/DG File Migration Services

Take the burden of file migration from your IT's shoulders. Our experts will align your requirements and business objectives to the migration plans while coordinating with your team to plan and safely execute the data migration to your storage platforms.

• DM/DG/DE Health Check Services

Our experts perform proactive checks of your Firmware and system health to ensure your machines are operating at peak and optimal efficiency to maximize up-time, avoid system failures, ensure the security of IT solutions and simplify maintenance.

• Factory Integrated Services

A suite of value-added offerings provided during the manufacturing phase of a server or storage system that reduces time to value. These services aim at improving your hardware deployment experience and enhance the quality of a standard configuration before it arrives at your facility.

Lenovo Support Services

In addition to response time options for hardware parts, repairs, and labor, Lenovo offers a wide array of additional support services to ensure your business is positioned for success and longevity. Our goal is to reduce your capital outlays, mitigate your IT risks, and accelerate your time to productivity.

• Premier Support for Data Centers

Your direct line to the solution that promises the best, most comprehensive level of support to help you fully unlock the potential of your data center.

• Premier Enhanced Storage Support (PESS)

Gain all the benefits of Premier Support for Data Centers, adding dedicated storage specialists and resources to elevate your storage support experience to the next level.

• Committed Service Repair (CSR)

Our commitment to ensuring the fastest, most seamless resolution times for mission-critical systems that require immediate attention to ensure minimal downtime and risk for your business. This service is only available for machines under the Premier 4-Hour Response SLA.

• Multivendor Support Services (MVS)

Your single point of accountability for resolution support across vast range of leading Server, Storage, and Networking OEMs, allowing you to manage all your supported infrastructure devices seamlessly from a single source.

• Keep Your Drive (KYD)

Protect sensitive data and maintain compliance with corporate retention and disposal policies to ensure your data is always under your control, regardless of the number of drives that are installed in your Lenovo server.

• Technical Account Manager (TAM)

Your single point of contact to expedite service requests, provide status updates, and furnish reports to track incidents over time, ensuring smooth operations and optimized performance as your business grows.

• Enterprise Software Support (ESS)

Gain comprehensive, single-source, and global support for a wide range of server operating systems and Microsoft server applications.

For more information, consult the brochure Lenovo Operational Support Services for Data Centers.

Lenovo Managed Services

Achieve peak efficiency, high security, and minimal disruption with Lenovo's always-on Managed Services. Our real-time monitoring, 24x7 incident response, and problem resolution ensure your infrastructure operates seamlessly. With quarterly health checks for ongoing optimization and innovation, Lenovo's remote active monitoring boosts end-user experience and productivity by keeping your data center's hardware performing at its best.

Lenovo Managed Services provides continuous 24x7 remote monitoring (plus 24x7 call center availability) and proactive management of your data center using state-of-the-art tools, systems, and practices by a team of highly skilled and experienced Lenovo services professionals.

Quarterly reviews check error logs, verify firmware & OS device driver levels, and software as needed. We'll also maintain records of latest patches, critical updates, and firmware levels, to ensure you systems are providing business value through optimized performance.

Lenovo Sustainability Services

Asset Recovery Services

Lenovo Asset Recovery Services (ARS) provides a secure, seamless solution for managing end-of-life IT assets, ensuring data is safely sanitized while contributing to a more circular IT lifecycle. By maximizing the reuse or responsible recycling of devices, ARS helps businesses meet sustainability goals while recovering potential value from their retired equipment. For more information, see the Asset Recovery Services offering page.

• CO2 Offset Services

Lenovo's CO2 Offset Services offer a simple and transparent way for businesses to take tangible action on their IT footprint. By integrating CO2 offsets directly into device purchases, customers can easily support verified climate projects and track their contributions, making meaningful progress toward their sustainability goals without added complexity.

Lenovo Certified Refurbished

Lenovo Certified Refurbished offers a cost-effective way to support IT circularity without compromising on quality and performance. Each device undergoes rigorous testing and certification, ensuring reliable performance and extending its lifecycle. With Lenovo's trusted certification, you gain peace of mind while making a more sustainable IT choice.

Regulatory compliance

The ThinkSystem DE Series enclosures conform to the following regulations:

- United States: FCC Part 15, Class A; UL 60950-1 and 62368-1
- Canada: ICES-003, Class A; CAN/CSA-C22.2 60950-1 and 62368-1
- Argentina: IEC60950-1
- Mexico NOM
- European Union: CE Mark (EN55032 Class A, EN55024, IEC/EN60950-1 and 62368-1); ROHS Directive 2011/65/EU
- Russia, Kazakhstan, Belarus: EAC
- China: CCC GB 4943.1, GB 17625.1, GB 9254 Class A; CELP; CECP
- India: BIS
- Japan: VCCI, Class A
- Taiwan: BSMI CNS 13438, Class A; CNS 14336-1
- Korea KN32/35, Class A
- Australia/New Zealand: AS/NZS CISPR 22 Class A

Interoperability

Lenovo provides end-to-end storage compatibility testing to deliver interoperability throughout the network. The ThinkSystem DE6400F and DE6400H Hybrid Storage Array supports attachment to Lenovo ThinkSystem, System x, and Flex System hosts by using SAS, iSCSI, Fibre Channel, NVMe over Fibre Channel (NVMe/FC), or NVMe over RoCE (RDMA over Converged Ethernet) (NVMe/RoCE) storage connectivity protocols.

For end-to-end storage configuration support, refer to the Lenovo Storage Interoperation Center (LSIC): https://datacentersupport.lenovo.com/us/en/lsic Use the LSIC to select the known components of your configuration and then get a list all other supported combinations, with details about supported hardware, firmware, operating systems, and drivers, plus any additional configuration notes. View results on screen or export them to Excel.

Fibre Channel SAN switches

Lenovo offers the ThinkSystem DB Series of Fibre Channel SAN switches for high-performance storage expansion. See the DB Series product guides for models and configuration options:

 ThinkSystem DB Series SAN Switches: https://lenovopress.com/storage/switches/rack#rt=product-guide

Lenovo Financial Services

Why wait to obtain the technology you need now? No payments for 90 days and predictable, low monthly payments make it easy to budget for your Lenovo solution.

• Flexible

Our in-depth knowledge of the products, services and various market segments allows us to offer greater flexibility in structures, documentation and end of lease options.

• 100% Solution Financing

Financing your entire solution including hardware, software, and services, ensures more predictability in your project planning with fixed, manageable payments and low monthly payments.

• Device as a Service (DaaS)

Leverage latest technology to advance your business. Customized solutions aligned to your needs. Flexibility to add equipment to support growth. Protect your technology with Lenovo's Premier Support service.

• 24/7 Asset management

Manage your financed solutions with electronic access to your lease documents, payment histories, invoices and asset information.

• Fair Market Value (FMV) and \$1 Purchase Option Leases

Maximize your purchasing power with our lowest cost option. An FMV lease offers lower monthly payments than loans or lease-to-own financing. Think of an FMV lease as a rental. You have the flexibility at the end of the lease term to return the equipment, continue leasing it, or purchase it for the fair market value. In a \$1 Out Purchase Option lease, you own the equipment. It is a good option when you are confident you will use the equipment for an extended period beyond the finance term. Both lease types have merits depending on your needs. We can help you determine which option will best meet your technological and budgetary goals.

Ask your Lenovo Financial Services representative about this promotion and how to submit a credit application. For the majority of credit applicants, we have enough information to deliver an instant decision and send a notification within minutes.

Seller training courses

The following sales training courses are offered for employees and partners (login required). Courses are listed in date order.

1. ThinkSystem DE Series Portfolio Overview

2025-06-20 | 30 minutes | Employees and Partners

This course builds on the Data Storage Solutions Overview (DSTOO102) course by introducing you to the DE Series Portfolio. After completing this course, you will be able to position the Lenovo ThinkSystem DE Series products and features based on the needs of your customers, correlate the Lenovo ThinkSystem DE Series Portfolio with Lenovo's comprehensive Data Management Portfolio, and use the qualifying questions to identify customer needs during conversations.

Tags: Data Management, Storage, ThinkSystem

Published: 2025-06-20 Length: 30 minutes

Start the training: Employee link: Grow@Lenovo Partner link: Lenovo 360 Learning Center

Course code: DDEO101

2. Data Storage Solutions Overview 2025-06-18 | 25 minutes | Employees and Partners

After completing this course you will be able to:

- 1. Know more about the data management trends and challenges
- 2. Understand the data storage solutions portfolio
- 3. Find out how data drives business value

Tags: Storage

Published: 2025-06-18 Length: 25 minutes

Start the training:

Employee link: Grow@Lenovo Partner link: Lenovo 360 Learning Center

Course code: DSTOO102

3. Lenovo Storage Sales Certification Exam Study Guide 2025-06-18 | 10 minutes | Employees and Partners

This guide includes information to help candidates prepare and register for the Lenovo Storage Sales Certification Exam (LENU-123C).

Tags: Storage

Published: 2025-06-18 Length: 10 minutes

Start the training:

Employee link: Grow@Lenovo Partner link: Lenovo 360 Learning Center

Course code: LENU-123C-SG

4. Lenovo Data Center Product Portfolio

2025-06-11 | 20 minutes | Employees and Partners

This course introduces the Lenovo data center portfolio, and covers servers, storage, storage networking, and software-defined infrastructure products. After completing this course about Lenovo data center products, you will be able to identify product types within each data center family, describe Lenovo innovations that this product family or category uses, and recognize when a specific product should be selected.

Course objectives:

- 1. Identify product types within each data center family
- 2.Describe the features of the product family or category
- 3.Recognize when a specific product should be selected

Tags: Advanced DataCenter, DataCenter Products, Server, ThinkAgile, ThinkEdge, ThinkSystem

Published: 2025-06-11 Length: 20 minutes

Start the training:

Employee link: Grow@Lenovo Partner link: Lenovo 360 Learning Center

Course code: SXXW1110r8

5. Partner Technical Webinar - DB710S & DE Announcements

2025-05-13 | 60 minutes | Employees and Partners

This 60-minute replay concludes the storage announcement series update with DE and DB710S. During this session, we covered the latest advancements in storage technology, discussed the performance improvements and new features of DE, and explored the capabilities and benefits of the updated DB710S.

Tags: DataCenter Products, Storage

Published: 2025-05-13 Length: 60 minutes

Start the training:

Employee link: Grow@Lenovo Partner link: Lenovo 360 Learning Center

Course code: MAY0925

6. Family Portfolio: Storage

2025-04-30 | 50 minutes | Employees and Partners

This course covers the Lenovo storage portfolio, from tape drives used for backups and archiving all the way through high-performance storage systems. After completing this course about the Storage family, the learner will be able to identify products and features within the family, describe the features of this Product Family, and recognize when a specific product should be selected.

Tags: Storage, ThinkSystem

Published: 2025-04-30 Length: 50 minutes

Start the training: Employee link: Grow@Lenovo Partner link: Lenovo 360 Learning Center

Course code: SXSW1201r17

7. How to Order DM and DE Services Through DCSC 2025-02-07 | 15 minutes | Employees and Partners

The goal of this training is to provide Lenovo sellers and business partners with an overview of the available services for ThinkSystem DM and DE.

Learning Objectives:

- Review what is included in each service
- Describe the benefits of each service
- Demonstrate how to order
- Discover where to go for more details

Tags: Services

Published: 2025-02-07 Length: 15 minutes

Start the training:

Employee link: Grow@Lenovo Partner link: Lenovo 360 Learning Center

Course code: DSVC134r4

8. Partner Technical Webinar - Cost Effective Storage Solutions

2025-01-14 | 60 minutes | Employees and Partners

In this 60-minute replay, Lenovo Storage Architect, Dan Beins presented Lenovo's strategy, capabilities, and portfolio for Data Management. Dan did a super job going beyond the product feature / function and talking about where our products bring value to our customer's Data Management.

Tags: Data Management

Published: 2025-01-14 Length: 60 minutes

Start the training:

Employee link: Grow@Lenovo Partner link: Lenovo 360 Learning Center

Course code: 011025

9. ThinkSystem DE Series: Hardware Specifications

2024-12-30 | 25 minutes | Employees and Partners

This course also explores the unique data management features of the ThinkSystem SAN Manager. Course DDET200 Positioning ThinkSystem DE Series is recommended prior to this course. By the end of this course, you should be able to:

- · Identify the controller and expansion models of the Lenovo DE Series portfolio
- Explain the connectivity options, expansion paths, and cabling for the DE Series storage system
- Describe the data management features of Lenovo ThinkSystem SAN Manager

Tags: Data Management, Storage, Technical Sales, ThinkSystem

Published: 2024-12-30 Length: 25 minutes

Start the training: Employee link: Grow@Lenovo Partner link: Lenovo 360 Learning Center

Course code: DDET201r3

10. ThinkSystem DM and DE Series Technical Overview

2024-10-15 | 30 minutes | Employees and Partners

This course provides a technical overview of the ThinkSystem DM and DE series products. Course DDMO101 – Lenovo ThinkSystem DM & DE Series Overview is recommended prior to this course. By the end of this course, you should be able to:

- Describe the Lenovo portfolio for the DM and DE storage systems
- Explain features of the DM series ONTAP software
- Explain features of the ThinkSystem SAN Manager

Tags: Data Management, Storage

Published: 2024-10-15 Length: 30 minutes

Start the training:

Employee link: Grow@Lenovo Partner link: Lenovo 360 Learning Center

Course code: DDMT100r2

11. VTT Data Management How to sell storage - April 2024

2024-04-10 | 60 minutes | Employees and Partners

In this course, you will know:

- Why do we sell storage?

- What are the basics you need to get an opportunity rolling?
- Why Lenovo for Storage?
- What is happening in the market today?
- How to determine traction?

Tags: Data Management, Storage

Published: 2024-04-10 Length: 60 minutes

Start the training: Employee link: Grow@Lenovo Partner link: Lenovo 360 Learning Center

Course code: DVDAT209

12. Lenovo Data Backup and Recovery Solution Overview 2024-03-25 | 40 minutes | Employees and Partners

The goal of this course is to give Lenovo sellers and business partners an overview of the Data Backup and Recovery solution. This course includes general information about backup, archive, disaster, nomenclature and key terms for back and recovery, and Lenovo features and alliance partners software.

Tags: Data Management

Published: 2024-03-25 Length: 40 minutes

Start the training: Employee link: Grow@Lenovo Partner link: Lenovo 360 Learning Center

Course code: DSOLO200

13. Positioning ThinkSystem DE Series

2024-02-01 | 12 minutes | Employees and Partners

This course provides details on how to position DE series storage systems. Course DDMO101 – Lenovo ThinkSystem DM & DE Series Overview is a prerequisite.

This course focuses on enabling you to:

- · Describe the features and business value of DE Series products
- Identify customer problems that DE Series products can solve
- Position the appropriate DE Series product for each customer

Tags: Storage, ThinkSystem

Published: 2024-02-01 Length: 12 minutes

Start the training: Employee link: Grow@Lenovo Partner link: Lenovo 360 Learning Center

Course code: DDET200r2

14. Using VEEAM with ThinkSystem DE Series 2023-10-03 | 10 minutes | Employees and Partners

In this course you will learn about VEEAM Availability Suite for ThinkSystem DE Series. By the end of this course, you will identify the advantages of using Veeam Availability Suite and Lenovo DE Series, describe the Veeam Cloud Connect Backup with Lenovo DE Series, and explain how to use Veeam's capabilities to provide deduplication and Compression with DE Series. Last updated on September, 29th, 2023.

Tags: ThinkSystem

Published: 2023-10-03 Length: 10 minutes

Start the training: Employee link: Grow@Lenovo Partner link: Lenovo 360 Learning Center

Course code: DSTOO200

15. Assessment for Lenovo ThinkSystem DM and DE Series Technical Overview 100 2023-10-02 | 30 minutes | Partners Only

This is the online assessment for the virtual-live course Lenovo ThinkSystem DM and DE Series Technical Overview 100 (DDMT100).

Your objective for this assessment is to complete the 15-question quiz with the minimum passing score of 80%.

Tags: Technical Sales

Published: 2023-10-02 Length: 30 minutes

Start the training:

Partner link: Lenovo 360 Learning Center

Course code: DDMT101

16. ThinkSystem DE Series: Technical Overview Assessment 200

2023-09-28 | 10 minutes | Employees and Partners

This document contains assessment questions that focus on ThinkSystem DE Series technology. The questions are based on the Lenovo ThinkSystem DE Series Technical Overview curriculum.

Tags: Sales, Storage, Technical Sales, ThinkSystem

Published: 2023-09-28 Length: 10 minutes

Start the training: Employee link: Grow@Lenovo Partner link: Lenovo 360 Learning Center

Course code: DDET207

17. ThinkSystem DE Series: Storage System Configuration

2023-09-28 | 23 minutes | Employees and Partners

This course describes the differences between the Volume Groups and Dynamic Disk Pools technologies, as well as the benefits and tradeoffs of using each. Course DDET201 ThinkSystem DE Series: Hardware Specifications is a prerequisite.

Upon completion of this training, you will be able to:

- Distinguish volume groups from dynamic disk pools
- Determine when to use volume groups and when to use Dynamic Disk Pools (DDP) technology
- Describe DDP technology and its benefits
- Describe volume groups and their benefits
- Explain how the thin-provisioning feature provides value

Tags: Data Management, Storage, Technical Sales, ThinkSystem

Published: 2023-09-28 Length: 23 minutes

Start the training: Employee link: Grow@Lenovo Partner link: Lenovo 360 Learning Center

Course code: DDET202

18. ThinkSystem DE Series: SSD Cache

2023-09-28 | 15 minutes | Employees and Partners

This course describes the SSD Cache feature and how SSD Cache helps to optimize read operations. Course DDET202 ThinkSystem DE Series: Storage System Configuration is a prerequisite.

Upon completion of this training, you will be able to:

Describe the SSD Cache feature

• Explain how SSD Cache helps you optimize solid-state disk (SSD) read cache in a DE Series storage system

Tags: Data Management, Storage, Technical Sales, ThinkSystem

Published: 2023-09-28 Length: 15 minutes

Start the training: Employee link: Grow@Lenovo Partner link: Lenovo 360 Learning Center

Course code: DDET203

19. VEEAM Solutions Sales Training 2023-09-27 | 20 minutes | Employees and Partners

In this course you will learn about Hyper-availability for the Always-On Enterprise.

By the end of this training, you should be able to:

Identify and explain the core products and solutions offered by Veeam. Explain the key benefits and value propositions of integrating Veeam solutions with Lenovo products.

Tags: Sales

Published: 2023-09-27 Length: 20 minutes

Start the training:

Employee link: Grow@Lenovo Partner link: Lenovo 360 Learning Center

Course code: DSTOO100

20. ThinkSystem DE Series: Disaster Recovery

2023-09-21 | 28 minutes | Employees and Partners

This course describes technologies for disaster recovery and how DE series features can contribute in substantial ways to any disaster-recovery plan for storage.

Tags: ThinkSystem

Published: 2023-09-21 Length: 28 minutes

Start the training:

Employee link: Grow@Lenovo Partner link: Lenovo 360 Learning Center

Course code: DDET204

21. VTT: SAP HANA Transition and Refresh Opportunity - July 2023

2023-07-14 | 60 minutes | Employees Only

In this session, we cover:

- What Next for SAP Clients?
- Lenovo Opportunity
- Lenovo Portfolio for SAP Solutions
- RISE with SAP

Tags: Data Management, SAP, ThinkAgile, ThinkEdge, ThinkSystem

Published: 2023-07-14 Length: 60 minutes

Start the training: Employee link: Grow@Lenovo

Course code: DVDAT202

22. Lenovo ThinkSystem DM and DE Series Overview

2023-02-15 | 25 minutes | Employees and Partners

This course focuses on enabling you to identify current business and technology challenges for your customers and position the ThinkSystem DM and DE series products, based on the needs of your customers.

The main objectives are:

·Identify current business and technology challenges for your customers

•Position the Lenovo ThinkSystem DM and DE Series products based on the needs of your customers

Tags: Sales, Storage, ThinkSystem

Published: 2023-02-15 Length: 25 minutes

Start the training:

Employee link: Grow@Lenovo Partner link: Lenovo 360 Learning Center

Course code: DDMO101r5

23. Selling ThinkSystem DE Series

2022-09-15 | 15 minutes | Employees and Partners

This course discusses common selling scenarios that describe where and how to sell Thinksystem DE series storage systems.

This course focuses on enabling you to:

•Discuss storage configurations and the advantages of each configuration

- •Review use cases to identify what customers need from storage systems
- •Suggest storage configurations that meet customer needs

Tags: Sales, Storage, Technical Sales, ThinkSystem

Published: 2022-09-15 Length: 15 minutes

Start the training:

Employee link: Grow@Lenovo Partner link: Lenovo 360 Learning Center

Course code: DDET206r2

Related publications and links

For more information, see the following resources:

- Lenovo SAN Storage product page https://www.lenovo.com/us/en/c/data-center/storage/storage-area-network
- ThinkSystem DE Hybrid Storage interactive 3D Tour https://lenovopress.com/lp0957-thinksystem-de-hybrid-interactive-3d-tour
- ThinkSystem DE Hybrid Storage datasheet https://lenovopress.com/ds0049-lenovo-thinksystem-de-series-hybrid-array
- Lenovo Data Center Solution Configurator http://dcsc.lenovo.com
- Lenovo Data Center Support http://datacentersupport.lenovo.com

Related product families

Product families related to this document are the following:

- DE Series Storage
- External Storage
- Lenovo SAN Storage

Notices

Lenovo may not offer the products, services, or features discussed in this document in all countries. Consult your local Lenovo representative for information on the products and services currently available in your area. Any reference to a Lenovo product, program, or service is not intended to state or imply that only that Lenovo product, program, or service may be used. Any functionally equivalent product, program, or service that does not infringe any Lenovo intellectual property right may be used instead. However, it is the user's responsibility to evaluate and verify the operation of any other product, program, or service. Lenovo may have patents or pending patent applications covering subject matter described in this document. The furnishing of this document does not give you any license to these patents. You can send license inquiries, in writing, to:

Lenovo (United States), Inc. 8001 Development Drive Morrisville, NC 27560 U.S.A. Attention: Lenovo Director of Licensing

LENOVO PROVIDES THIS PUBLICATION "AS IS" WITHOUT WARRANTY OF ANY KIND, EITHER EXPRESS OR IMPLIED, INCLUDING, BUT NOT LIMITED TO, THE IMPLIED WARRANTIES OF NON-INFRINGEMENT, MERCHANTABILITY OR FITNESS FOR A PARTICULAR PURPOSE. Some jurisdictions do not allow disclaimer of express or implied warranties in certain transactions, therefore, this statement may not apply to you.

This information could include technical inaccuracies or typographical errors. Changes are periodically made to the information herein; these changes will be incorporated in new editions of the publication. Lenovo may make improvements and/or changes in the product(s) and/or the program(s) described in this publication at any time without notice.

The products described in this document are not intended for use in implantation or other life support applications where malfunction may result in injury or death to persons. The information contained in this document does not affect or change Lenovo product specifications or warranties. Nothing in this document shall operate as an express or implied license or indemnity under the intellectual property rights of Lenovo or third parties. All information contained in this document in this document was obtained in specific environments and is presented as an illustration. The result obtained in other operating environments may vary. Lenovo may use or distribute any of the information you supply in any way it believes appropriate without incurring any obligation to you.

Any references in this publication to non-Lenovo Web sites are provided for convenience only and do not in any manner serve as an endorsement of those Web sites. The materials at those Web sites are not part of the materials for this Lenovo product, and use of those Web sites is at your own risk. Any performance data contained herein was determined in a controlled environment. Therefore, the result obtained in other operating environments may vary significantly. Some measurements may have been made on development-level systems and there is no guarantee that these measurements will be the same on generally available systems. Furthermore, some measurements may have been estimated through extrapolation. Actual results may vary. Users of this document should verify the applicable data for their specific environment.

© Copyright Lenovo 2025. All rights reserved.

This document, LP1642, was created or updated on November 18, 2024.

Send us your comments in one of the following ways:

- Use the online Contact us review form found at: https://lenovopress.lenovo.com/LP1642
- Send your comments in an e-mail to: comments@lenovopress.com

This document is available online at https://lenovopress.lenovo.com/LP1642.

Trademarks

Lenovo and the Lenovo logo are trademarks or registered trademarks of Lenovo in the United States, other countries, or both. A current list of Lenovo trademarks is available on the Web at https://www.lenovo.com/us/en/legal/copytrade/.

The following terms are trademarks of Lenovo in the United States, other countries, or both: Lenovo® System x® ThinkAgile® ThinkSystem® XClarity®

The following terms are trademarks of other companies:

Linux® is the trademark of Linus Torvalds in the U.S. and other countries.

Microsoft®, Excel®, Windows Server®, and Windows® are trademarks of Microsoft Corporation in the United States, other countries, or both.

IBM® is a trademark of IBM in the United States, other countries, or both.

Other company, product, or service names may be trademarks or service marks of others.